

The Stealth Series flush-mount emergency lighting unit features MR-16 style LED lamps hidden behind hinged panels that can be color matched to blend into any environment. Once the AC power is interrupted, the Stealth opens automatically, providing bright, uniform emergency egress lighting.

FEATURES AND BENEFITS

- · Following AC power failure, cover doors open instantly and provide emergency lighting to area required with automatic retraction when AC power is restored
- · Doors are operated automatically using a spring and solenoid system with a magnetic latch for years of worry-free operation
- Flush fitting cover doors feature internal reflective surfaces to maximize light output
- · Cover doors may be field color matched, textured or even wall papered to blend into any interior - When closed in normal-mode, the unit is almost invisible
- · American Recovery and Reinvestment Act (ARRA) compliant

SPECIFICATIONS

Illumination:	2 x 9W MR16 fully adjustable LED lamps	
Housing:	Galvanized steel back box with aluminum doors and lamp housing	
Input:	120/277VAC input	
Battery:	Maintenance-free lead calcium or NiCad batteries	
Run Time:	120 minute emergency run time, 24 hour recharge time	
Electrical:	Includes Guardian Self-test/Self-diagnostics standard (G2)	
Mounting:	Universal wall or ceiling mount	
Finishes:	White (Custom colors available, consult factory)	
Options:	CC = Custom Color DR = Damp Location Rated	
Certfications:	cETLus Listed	
Warranty:	Any component that fails due to a manufacturing defect is guaranteed for three years with a separate three year prorated warranty on the battery. The warranty does not cover physical damage, abuse or instances of uncontrollable natural forces. See the full Exitronix warranty document for detailed information. (Terms and conditions apply)	

STEALTH LED Series


Flush Mount LED Emergency Lighting Unit

Model:	Date:	
Accessories:		

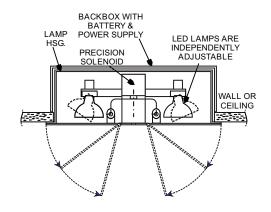








Type:







Specifications are subject to change without notice Installation must be performed in accordance with Barron Lighting Group installation instructions.

ORDERING INFORMATION Example: S-NC-18-2-DR

Series	Power	Wattage	Battery Run Time	Options (Factory Installed)
S = Stealth	NC = NiCad	18 ¹ = 9 Watts x 2	2 = 2 Hour	CC ² = Custom Color
	WB = Sealed Lead Calcium			DR = Damp Location Rated

¹ 18W unit provided with 2 12V, 9W MR16 LED Lamps	Accessories ³ (Field Installed)
² Consult factory	RTP = Remote Test Panel
³ Order as separate line item	STLRFK = <u>Stealth Retrofit Kit</u> for previously installed Stealth housings

CONSTRUCTION

Notes

The Stealth LED Series is constructed of a galvanized steel back box with aluminum doors and lamp housing. Doors are operated automatically using a spring and solenoid system with a magnetic latch for years of worry-free operation.

ILLUMINATION

Illumination of the Stealth LED Series is accomplished utilizing two highintensity, long-life fully adjustable 2 x 12V/9W MR16 LED lamps. Metalized reflectors deliver maximum light to total path of egress and 60,000 hours of lamp life.

ELECTRICAL

Input

Dual-voltage input 120/277VAC

Sealed Nickel Cadmium Battery - NiCad (NC)

Exitronix nickel cadmium batteries are maintenance-free.

Sealed Lead Calcium Battery (WB)

Exitronix sealed lead calcium batteries are maintenance-free.

Guardian Self-Test/Self-Diagnostics (Standard)

The Guardian circuit continuously monitors the operating condition of the AC power, battery supply voltage, emergency lamp continuity and charging circuit.

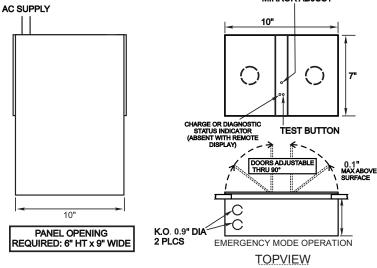
The purpose of this option is to provide visual signaling in response to a fault at the emergency units battery and/or battery charger. If a failure is detected, visual status will occur immediately via the multicolor LED. The LED will remain in this state until the fault is corrected.

The Guardian circuit also monitors the transfer circuit as well as performing automatic code compliant testing. The Guardian circuit will perform a discharge and self-tests in accordance to NPPA101 specifications.

MOUNTING DATA AND DIMENSIONS



FRONT VIEW INSTALLED MIRROR ADJUST



Specifications are subject to change without notice. Installation must be performed in accordance with Barron Lighting Group installation instructions.

Assembled in the USA Produced or transformed

Produced or transformed to comply with the American Recovery and Reinvestment Act of 2009 (ARRA) requirements and Buy American provisions.

OPTIONS

Damp Location Rated (Option DR)

Damp Location Rated fixture that is normally or periodically subject to condensation of moisture in, on or adjacent to, and includes partially protected locations.

Remote Test Panel (Accessory RTP)

Diagnostic display by multicolor LED or full function alpha numeric display.

CONFORMANCE TO CODES & STANDARDS

The Stealth LED Series is cETLus listed and meets or exceeds the following: UL 924, NEC requirements and NFPA 101. American Recovery and Reinvestment Act (ARRA) compliant.

