



For the complete line of specialtyLED® products, visit us online at barronltg.com or call 800.533.3948.

FEATURES

- Constant voltage mode power supply
- Universal AC input/ Full range
- Protections: Short Circuit/ Over current / Over voltage
- Built-in active PFC function
- IP67 design for indoor or outdoor installations
- Fully isolated plastic case
- Small and compact size
- UL1310 Class 2 power unit, pass LPS
- Cooling by free air convection
- 100% full load burn-in test
- High Reliability
- Suitable for LED lighting and moving sign applications Note: 1
- Compliance to worldwide safety regulations for lighting
- Suitable for dry/dam/wet locations
- 2 year warrant

Model: Date: Accessories: Job Name: Type:

XFMR-XX-20

20W - 12V OR 24 VSINGLE OUTPUT LED POWER SUPPLY



SPECIFICATION

	Model	XFMR-12-20	XFMR-24-20	
	DC VOLTAGE	12V	24V	
	RATED CURRENT	1.67A	0.84A	
	CURRENT RANGE	0 ~ 1.67A	0 ~ 0.84A	
	RATED POWER	20W	20.2W	
PUT	RIPPLE & NOISE (max.) Note: 1	120mVp-p	120mVp-p	
OUTPUT	VOLTAGE TOLERANCE Note: 2	±5.0%	±5.0%	
	LINE REGULATION	1.0%	1.0%	
	LOAD REGULATION	±2.0%	±2.0%	
	SETUP, RISE TIME	500ms, 20ms/230VAC, 500ms, 2	500ms, 20ms/230VAC, 500ms, 20ms /115VAC at full load	
	HOLD TIME (typ.)	50ms/230VAC, 16ms /1	50ms/230VAC, 16ms /115VAC at full load	
	VOLTAGE RANGE Note: 3	90 ~ 264VAC 12	90 ~ 264VAC 127 ~ 370VDC	
	FREQUENCY RANGE	47 ~ 63	47 ~ 63Hz	
INPUT	EFFICIENCY(Typ.)	81%	83%	
Ž	AC CURRENT	0.55A/115VAC 0.	0.55A/115VAC 0.35A/230VAC	
	INRUSH CURRENT(max.)	COLD START 35A/115V	COLD START 35A/115VAC 70A/230VAC	
	LEAKAGE CURRENT	0.25mA / 24	0.25mA / 240VAC	
Z	OVERLOAD	110 ~ 150% rated output power		
CI		Hiccup mode, recovers automatically after fault condition is removed		
PROTECTION	OVER VOLTAGE	13.8 ~ 16V	28 ~ 32V	
R		Shut down o/p voltage, clamping by zener diode		
Ļ	WORKING TEMP.	-22 ~ +158°F (Refer to '	-22 ~ +158°F (Refer to "Derating curve")	
MĒ	WORKING HUMIDITY	20 ~ 90% RH non-	20 ~ 90% RH non-condensing	
ENVIRONMENT	STORAGE TEMP., HUMIDITY	-40 ~ +176°F , 10	-40 ~ +176°F , 10 ~ 95% RH	
ΧK	TEMP. COEFFICIENT	±0.03%°F (32	±0.03%°F (32 ~ 122°F)	
7	VIBRATION	10 50011 00 10 : /1 : 1	10 ~ 500Hz, 2G 10min./1cycle, period for 60min. each along X, Y, Z axes	

SPECIFICATION (cont.)

	Model	XFMR-277-12-20	XFMR-277-24-20	
SAFETY & EMC	SAFETY STANDARDS		UL879, UL1310 Class 2, CAN/CSA C22.2 No. 223-M91, IP67 approved, design refe to TUV EN60950-1, EN61347-2-13	
	WITHSTAND VOLTAGE	I/P-O/F	I/P-O/P:3KVAC	
	ISOLATION RESISTANCE	I/P-O/P:>100M Ohms /	I/P-O/P:>100M Ohms / 500VDC / 25°C / 70% RH	
	EMC EMISSION	Compliance to	Compliance to EN61000-3-2,-3	
	EMC IMMUNITY	Compliance to EN61000-4-2,3,4,5,6,8,11; ENV50204, EN55024, light industry level, criteria A		
OTHERS	MTBF	786.5Khrs min. M	786.5Khrs min. MIL-HDBK-217F (77°F)	
	DIMENSIONS	4.65in * 1.37in* 1.0in (L*W*H)		
	PACKING	0.48LBS; 60pcs/31.3LBS/0.62CUFT		

NOTES

- 1. Ripple & noise are measured at 20MHz of bandwidth by using a 12" twisted pair-wire terminated with a 0.1 uf & 47 uf parallel capacitor.
 2. Tolerance: includes set up tolerance, line regulation and load regulation.

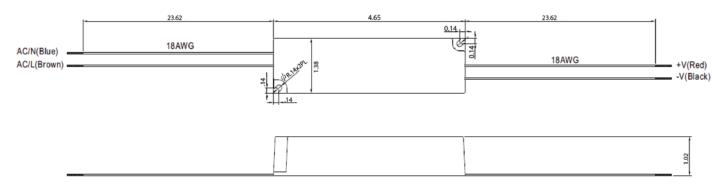
- Derating: may be needed under low input voltage, please check the static characteristic for more details.

 Constant current operation region is within 75% 100% rated output voltage. This is the suitable operation region for LED related applications, but please reconfirms special electrical requirements for some specific system design.

ATTENTION

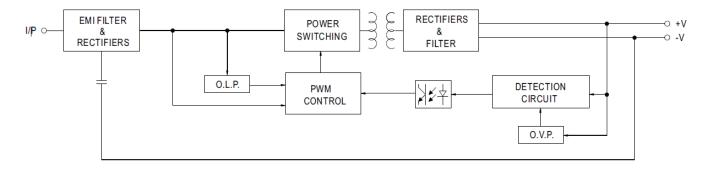
- All parameters NOT specifically mentioned are measured at 230VAC input, rated load and 77°F ambient temperature.
- The power supply is considered as a component that will be operated in combination with final equipment. Since EMC performance will be affected by the complete installation, the final equipment manufacturers must re-qualify EMC Directive on the complete installation again.
- Direct connecting to LEDs is suggested, but is not suitable for using additional drivers.

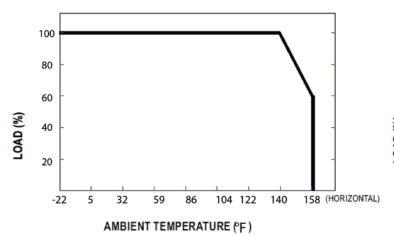
MECHANICAL SPECIFICATION **UNITS: INCHES**

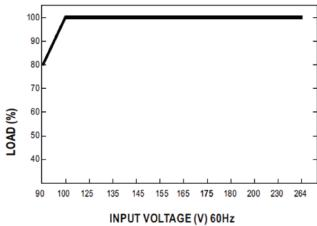


BLOCK DIAGRAM

fosc: 65KHz







Ta=77°F

